



HYDROGEN ON THE HORIZON: READY, ALMOST SET, GO?

# WORKING PAPER | HYDROGEN DEMAND AND COST DYNAMICS

World Energy Council, in collaboration with EPRI and PwC

### ABOUT

## WORLD ENERGY COUNCIL

The World Energy Council has been at the heart of global, regional and national energy debates for nearly a century, developing new thinking and driving effective action around the world to achieve the benefits of sustainable energy for all.

Comprised of over 3,000 member organisations in nearly 90 countries, drawn from governments, private and state corporations, academia and new and wider system shapers stakeholders, the Council is the world's first and only truly global member-based energy network.

The Council works dynamically across the whole energy sector as a global energy transitions platform, pulling together intelligent leadership to catalyse and inform the world's energy policy dialogue, create impact and drive practical action.

The Council does not advocate for any country, company, technology or source of energy. The World Energy Council remains thoroughly committed to the challenge of being both impartial and impactful.

To learn more visit <u>www.worldenergy.org</u> Published by the World Energy Council in September 2021

Copyright © 2021 World Energy Council. All rights reserved. All or part of this publication may be used or reproduced as long as the following citation is included on each copy or transmission: 'Used by permission of the World Energy Council'.

#### World Energy Council

Registered in England and Wales No. 4184478 VAT Reg. No. GB 123 3802 48

#### **Registered Office**

62–64 Cornhill London EC3V 3NH United Kingdom

### WORKING PAPER

This Working Paper on hydrogen is part of a series of publications by the World Energy Council focused on Innovation. It was developed in collaboration with the Electric Power Research Institute (EPRI) and PwC.

EPRI and Gas Technology Institute (GTI) have created the Low-Carbon Resources Initiative (LCRI) to address the challenges and gaps in achieving deep carbon reductions across the energy economy. LCRI is focused on the value chain of alternative energy carriers and low-carbon fuels—such as hydrogen, ammonia, biofuels (including renewable natural gas, and synthetic fuels—and research, development, and demonstration to enable their production, storage, delivery, and use across the energy economy. These energy carriers/fuels are needed to enable affordable pathways to economy-wide decarbonization by mid-century. This five-year, global collaborative will identify and accelerate fundamental development of promising technologies; demonstrate and assess the performance of key technologies and processes, identifying pathways to possible improvements; and inform key stakeholders and the public about technology options and potential pathways to a low-carbon future.

PwC is a network of firms in 155 countries with over 284,000 people committed to delivering quality in assurance, advisory and tax services, including more than 20,000 professionals engaged in the energy, utilities and resources sectors. With its global strategy, The New Equation, PwC is responding to the challenges shaping the world today, with a focus on building trust and delivering sustained outcomes that create value for organisations, their stakeholders and broader society. Climate change is one of the world's most pressing problems, and PwC has committed to reach net zero greenhouse gas emissions by 2030 and is working with organisations to accelerate their own climate-based transformation. PwC and the World Energy Council have a common goal of promoting energy transition and sustainability by engaging with policymakers and leading industry players. Our shared view is that energy transition and sustainability are achieved through the interaction of robust policy frameworks and a strong, competitive energy industry.

In a fast-paced era of disruptive changes, this working paper aims at facilitating strategic sharing of knowledge between the Council's members and the other energy stakeholders and policy shapers and contribute to a global dialogue on hydrogen's role in energy transitions.

This working paper builds upon earlier work by the Council and involved extensive research on national strategy developments and interviews with 38 experts from 23 countries, reflecting 61 % of the global Total Primary Energy Supply – TPES (2018 data, OECD) and 70% of global GDP (2019 data, WB).

# INTRODUCTION

The World Energy Council, in collaboration with EPRI and PwC, aims to provide a better understanding of hydrogen development worldwide for the energy community, building on the expertise and experience of its global network. In this context, we published a new Innovation Insights Briefing on Hydrogen in July 2021, seeking to start a multi-stakeholder, multi-level community dialogue on hydrogen's role in energy transitions.

Our work has identified the following 4 areas for further discussion:



**Significant divergences are emerging across countries and regions,** as national hydrogen strategies reveal varying attitudes towards hydrogen's role in energy transitions. This signals a need to embrace diversity – eliminating a one size fits all mindset – and enable differing technologies and use cases to be explored.



**Confusion over 'colours' is stifling innovation,** with over-simplification and colour prejudice risking the premature exclusion of some technological routes that could potentially be more cost- and carbon-effective. There is a need for further dialogue which looks beyond colour to also explore carbon equivalence.

**Demand-centric hydrogen perspectives are needed to advance the Humanising Energy agenda.** The current hydrogen conversation focuses heavily on supply, ignoring the role of hydrogen users. Discussions must explore what's needed to trigger demand, with a specific focus on the development of hydrogen infrastructure and a global supply chain.

4

**The hydrogen economy could stimulate job creation and economic growth,** potentially helping to fulfil 'build forward together' ambitions post-COVID-19. Several national hydrogen strategies highlight jobs as an important driver of hydrogen development, with opportunities to reskill the existing workforce and upskill a new workforce.

To help inform the dialogue on these 4 topics, we are releasing 3-part series working papers for the hydrogen road builders, providing additional insights on:

- National Hydrogen Strategies;
- Inputs From Senior Leaders On Hydrogen Developments;
- Hydrogen Demand And Cost Dynamics.

This Working Paper focuses on the dynamics of hydrogen demand and hydrogen cost development.

## **1. DYNAMICS OF HYDROGEN DEMAND**

Hydrogen is being discussed as one important solution to meet the Paris climate goals, as it can be a clean fuel, feedstock, and reagent for many energy intensive processes and transport services. However, possible hydrogen demand trajectories up to 2050 can vary depending on the development of complementing technologies, such as energy efficiency, electrification, carbon capture, and hydrogen technologies themselves. This analysis aims to shed light on the different hydrogen demand and cost trajectories by analysing various reports and energy scenarios.

### **1.1 THE USE OF HYDROGEN**

Most of the studies analysed focus on the use of hydrogen from low-carbon production sources, which partly aligns with their corresponding national strategies. Some countries or regions (e.g., the EU) favour hydrogen produced mainly using renewable energy sources as part of their plans to reduce  $CO_2$  emissions (see Working Paper - National Hydrogen Strategies). Other nations, such as Gulf countries or energy importing countries, with different contexts (e.g., access to low-cost natural gas, openness to CCS-technology) and additional policy goals such as reducing air pollution in cities, consider more forms of low carbon hydrogen. Additionally, some studies and national strategies are intending to initially scale up the hydrogen market by combining hydrogen production pathways with CCS to first establish the infrastructure needed before or alongside exploring other avenues.

The hydrogen demand breakdown per sector can vary widely. This is reflected by the significant variation in numbers presented across different reports when analysing projections for clean hydrogen usage per sector. Currently, the focus appears to be on the industrial, transport, and energy sectors, while there are high uncertainties surrounding the use of hydrogen in buildings. Unfortunately, the 13 global scenarios analysed in this report do not contain consistent and comparable sector breakdowns.

## **1.2 HYDROGEN DEMAND PROJECTIONS**

Hydrogen demand projections vary significantly due to differing underlying assumptions<sup>1</sup> regarding decarbonisation ambitions. We analysed estimates for global hydrogen demand from 8 different sources, with a total of 13 scenarios. While other hydrogen scenarios are available, they provide less detail or cover only specific sectors or countries and have therefore not been included.

### METHODOLOGY

The report analyses and compares the hydrogen demand projections of 13 scenarios from 8 different reports (see details in Annex 1), clustering each scenario in one of the following three trajectories: low, medium, and high. The categories are defined along their ambition level to reduce the global temperature rise, which is suggested in each report. The following associations can be made:

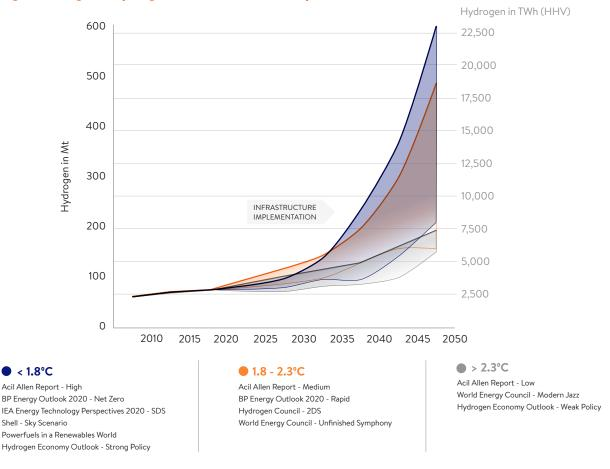
- Low ambition trajectory with a >2.3°C global warming,
- Medium ambition trajectory with 1.8-2.3°C global warming, and
- High ambition trajectory with <1.8°C global warming.</li>

Even though the specifics of each scenario vary to a certain extent, the analysis helps to show overall patterns of the demand development. However, it needs to be stated that this is only a clustering of the 16 scenarios analysed and that other energy scenarios might not fall into the three trajectories defined.

After grouping the scenarios, this report analyses the average growth trajectories of global hydrogen demand. Due to differences in the analysed scenario assumptions, the standard deviation was calculated for each trajectory. The standard deviation was chosen to show the upper and lower spread from the scenario average with the aim to help compare the scenarios and adjust for possible variances in the aforementioned assumptions. Hence, some upper and lower hydrogen quantities provided in the original reports do not appear in this comparison.

<sup>&</sup>lt;sup>1</sup> See details in annex 1.

Figure 1. Range Of Hydrogen Demand Assessment By 2050



### Source: World Energy Council\*

The comparison was limited because the energy inputs, such as renewable electricity or gas, are not clearly defined and many underlying assumptions are not detailed.

## **1.3 LONG-TERM DEVELOPMENT OF HYDROGEN DEMAND**

Clearly, depending on the assumptions (see Annex 1 for the different assumptions), the analysis revealed a broad range of possible future hydrogen demand. One common theme is that all estimates predict a limited but steady growth of hydrogen demand until 2030. There are several likely reasons for this. Firstly, current hydrogen projects under construction and in operation are, despite growing capacities, almost exclusively at pre-commercial phase and have limited electrolyser capacities, typically well below 50 MW. Proposed production plants have larger electrolyser capacities of 100 MW+, however this is still relatively small compared to production capacities of current fossil based, mainly grey, hydrogen plants. Secondly, putting in place the infrastructure for large scale hydrogen use, such as pipelines or export and import terminals, takes many years. For example, it can take up to 12 years to plan and build a natural gas pipeline and up to 10 years to build an LNG-terminal. The time to implement hydrogen infrastructure would be similar in length. In an ideal world, the required infrastructure would be built in parallel with growing hydrogen demand and falling costs to ensure that by 2030 hydrogen could be traded and transported in the necessary quantities.

Post-2030, the higher ambition scenarios see stronger hydrogen demand with another strong increase from 2035 onwards. This is in line with the time required to develop the infrastructure, whose planning begins now to achieve the hydrogen targets and demand growth envisioned after 2030.

"Hydrogen as large scale energy storage can enable higher penetration of intermittent renewables, and hydrogen made from fossil fuels where the carbon is sequestered at the point of extraction can enable us to leverage those energy resources even while aggressively focusing on decarbonising the overall energy system." SABINA RUSSEL, ZEN CLEAN ENERGY SOLUTIONS, CANADA

# 1.4 HYDROGEN DEMAND IS RELATABLE TO UNDERLYING TEMPERATURE GOALS

The estimated hydrogen demand figures for 2050 vary significantly, ranging from 150 to 600 Mt. The higher volumes of hydrogen are needed to achieve more ambitious climate targets, even though the demand differences between the indicated temperature categories may not be as significant as expected. The wide range of hydrogen demand estimates results from the differing underlying assumptions about the technologies used, e.g., continued use of natural gas, efficiency improvements, direct electrification, or CCS. The scenarios for higher ambition climate goals require higher hydrogen demand by 2050, estimating demand to range between 200 to 600 Mt. The highest climate ambition seems to have higher hydrogen demand in the hard to abate sectors, such as steel or chemicals, substituting current grey hydrogen and creating new demand in further applications/products. The scenarios with medium climate ambitions identify a range between 160 to 490 Mt by 2050, with an average growth of around 330 Mt. The less ambitious scenarios only see a small and almost linear growth in hydrogen demand with the continued use of natural gas, and estimate that it will vary between 150 to 200 Mt in 2050.

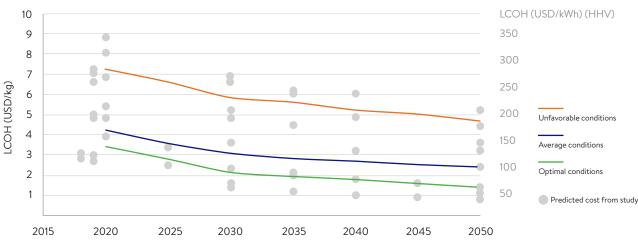
## 2. HYDROGEN COST DEVELOPMENT

The future cost of hydrogen will be critical to its uptake across the various end sectors where we see significant energy cost differences between but also within the sectors. The hydrogen cost for the end-user will be a function of production and distribution costs. Many of the production technologies are still new so learning curves and scale effects can help drive down future costs. At the same time, many commentators believe that a significant expansion of renewables such as solar and wind could bring down the cost of renewable electricity, which is considered a significant driver for hydrogen as a way to avoid curtailment. This depends very much on country context. Carbon pricing is predicted to be a fundamental 'enabler' to hydrogen uptake by bridging the cost gap with higher CO2 alternative fuels. It is also likely that the combination of carbon pricing and an abundance of renewable electricity can promote hydrogen production via electrolysis.

Distribution costs for hydrogen covering storage and transportation are likely to be substantial and could limit growth. Distributing hydrogen as a liquid in the form of ammonia could enable the repurposing of some existing oil infrastructure to reduce costs, while natural gas pipelines could be repurposed to distribute hydrogen in gaseous form.

## 2.1 METHOD OF THE COST CALCULATION FIGURE

In order to identify the future production costs of renewable hydrogen, another set of 6 additional reports with a total of 16 different scenarios of forecasted hydrogen production prices were analysed.<sup>2</sup> Most of the reports included different price development scenarios regarding the production conditions, with the electricity price and full load hours of the electrolyser having the highest influence. Based on this, 3 different price corridors were developed, indicating the range in which the future price of renewable hydrogen is likely to fall.



### Figure 2. Renewable Hydrogen Cost Dynamics By 2050

Source: World Energy Council\*

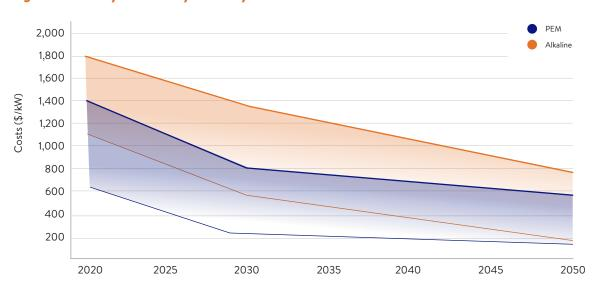
<sup>&</sup>lt;sup>2</sup> Agora (2020). Klimaneutrales Deutschland. | Greenpeace Energy (2020). Blauer Wasserstoff. | Deutscher Bundestag (2020). Kosten der Produktion von grünem Wasserstoff. | Hydrogen Council x McKinsey & Company (2021). Hydrogen Insights. | Strategy& (2020). The dawn of green hydrogen. | DOE Hydrogen (2020). Hydrogen Production Cost From PEM Electrolysis.

# 2.2 GLOBAL PRODUCTION COST DYNAMICS: A STRONG PRICE DECREASE EXPECTED

Currently, the production price for the so called "green hydrogen" ranges globally between US\$2.7-8.8/kg, with all studies anticipating a significant price decrease by 2030 to a range of US\$2-6/kg due to falling renewable electricity costs and hydrogen technologies following a learning curve with technology improvements and economies of scale. For green hydrogen, the Operating Expenses (OPEX) are directly linked to renewable electricity costs, and thus are the main drivers for lowering the production costs. These are anticipated to decrease further with solar electricity already achieving levelised costs below US\$17.5/MWh. As for the Capital Expenses (CAPEX), the cost of electrolysers are expected to decrease significantly with time as economies of scale and their production are streamlined in the future. With further technology improvements and project implementation, the cost of blue hydrogen production will also decrease.

By 2050, the studies estimate a price range between US\$1.5-5/kg, with some expecting cost of US\$1/kg or lower for green hydrogen in countries with excellent renewable resources. However, there will be significant differences between countries and production sites dependent on the price of renewable electricity, with production being cheaper in countries like Australia or Chile which have lower renewable electricity costs and, by association, higher capacity factors for the electrolyser.

Further work is needed to understand the differing costs for producing hydrogen, how much different stakeholders could or would be willing to pay for hydrogen, as well as the  $CO_2$  emissions from different production sources and the  $CO_2$  price needed to make low carbon hydrogen production more economically attractive.



### Figure 3. Electrolyser Costs Dynamics By 2050

### Source: World Energy Council\*

Hardware cost reductions are important as well. Standardisation and mass production as well as project learnings will lower the cost of electrolysers, carbon capture systems, balance of plant equipment, as well as overall construction costs. Figure 3 shows potential electrolyser capital cost trajectories for the current two main technologies, which are alkaline and PEM electrolysers. Additionally, increases in the capacity of low-carbon hydrogen projects will lead to further declines in production costs. With significant research underway, technology improvements are expected to further reduce production costs while growing project numbers will also decrease finance costs.

"To bring down the cost of hydrogen technologies, we don't need to have new innovations, we need mass-production." A.J.M. VAN WIJK, TU DELFT, THE NETHERLANDS

### ANNEX 1

# HYDROGEN DEMAND SCENARIOS

	Acil Allen Report	BP Energy Outlook 2020	Hydrogen Economy Outlook	Hydrogen Council – 2DS	IEA	Powerfuels in a Renewables World
Total hydrogen demand estimates (Mt)	High: - 2030: 93 - 2040: 161 - 2050: 401 Medium: - 2030: 84 - 2040: 113 - 2050: 213 Low: - 2030: 77 - 2040: 94 - 2050: 148	Net Zero: - 2030: 104 - 2040: 282 - 2050: 560 Rapid: - 2030: 102 - 2040: 173 - 2050: 284	Strong policy: - 2030: N/A - 2040: N/A - 2050: 696 Weak policy: - 2030: N/A - 2040: N/A - 2040: N/A - 2050: 187	- 2030: 111 - 2040: 201 - 2050: 567	Energy Technology Perspectives (ETP) 2020 - SDS: - 2030: 90 - 2040: 135 - 2050: 290 Net Zero Scenario: - 2030: 212 - 2040: 391 - 2050: 528	- 2030: 86 - 2040: 164 - 2050: 346
Hydrogen production route		Green, Blue, Grey hydrogen			ETP 2020: Electricity, Fossil w CCUS, Refining CNR, Fossil w/o CCUS Net Zero Scenario: Fossil fuels, Refining CNR, With CCUS, Electricity, Biomass	Green hydrogen
Projected demand by application	Transport, Space heating and cooling, Power sector	Power, Buildings, Transport, Industry	Buildings, Power, Industry, Transport	Buildings, Power, Industry, Transport, Energy system	Net Zero Scenario: Transport (shipping, road, aviation), Iron and steel, Chemicals	
Ambition to limit global warming	<ul> <li>High: a 50% chance of limiting the peak in global temperature (temp.) to between 1.5-2°C</li> <li>Medium: a 50% chance of limiting the peak in global temp. to 2°C</li> <li>Low: 50% chance of limiting the peak in global temp. between 2-4°C</li> </ul>	Net Zero: limiting temp. rise to 1.5°C above pre- industrial levels Rapid: limiting temp. rise to well below 2°C above pre-industrial levels	Strong policy: H2 supply 27EJ of energy in global economy, meeting 4% of projected final energy needs in 2050 or 7% in 1.5°C scenario Weak policy: H2 supply 99EJ of energy in global economy, meeting 15% of projected final energy needs in 2050 or 24% in 1.5°C scenario	Limit global warming to 2°C	ETP 2020: hold the temp. rise to below 1.8°C with a 66% probability without reliance on global net-negative CO2 emissions Net Zero Scenario: a 50% chance of limiting the temp. rise to 1.5°C	Achieve the goals of the Paris Agreement of achieving zero GHG emissions from the energy sector by 2050

Source: World Energy Council\*

Shell - Sky scenario	World Energy Council
- 2030: 80 - 2040: 94 - 2050: 149	Unfinished symphony: - 2030: 117 - 2040: 164 - 2050: 228 Modern Jazz: - 2030: 99 - 2040: 125 - 2050: 185
Industry (heavy, light), Transport (road, air, ship)	
Limiting the global average temp. rise to well below 2°C from pre-industrial levels	Unfinished symphony: <2.3°C confirmed with study authors Modern Jazz: >2.3°C confirmed with study authors

. . .

## ANNEX 2 BIBLIOGRAPHY

Agora, 2020. Klimaneutrales Deutschland, Berlin: Klimaneutral Druckprodukt.

Allen, A., 2018. Opportunities for Australia from Hydrogen Exports, Sydney: ARENA.

BP, 2021. Hydrogen. [Online]

Available at: <u>https://www.bp.com/en/global/corporate/energy-economics/energy-outlook/demand-by-fuel/</u> <u>hydrogen.html</u> [Accessed 11 May 2021].

Bukold, D. S., 2020. Blauer Wasserstoff, s.l.: Greenpeace Energy.

Deutscher Bundestag, 2020. Kosten der Produktion von grünem Wasserstoff, Berlin: Deutscher Bundestag.

Hydrogen Council, 2020. Projected global demand for hydrogen in a +2 degree Celsius global warming scenario from 2015 to 2050. [Online] Available at: <u>https://www.statista.com/statistics/435467/hydrogen-demand-worldwide/</u>

Hydrogen Council, 2021. Hydrogen Insights, A perspective on hydrogen investment, market development and cost competitiveness, s.l.: Hydrogen Council.

IEA, 2019. The Future of Hydrogen, Paris: IEA.

IEA, 2020. Energy Technology Perspectives 2020, Paris: IEA.

IRENA (2019), Hydrogen: A renewable energy perspective, International Renewable Energy Agency, Abu Dhabi

Kombargi, Dr. Raed; Elborai, Dr. Shihab; Anouti, Dr. Yahya; Hage, Ramzi, 2020. *The dawn of green hydrogen*, Abu Dhabi: Strategy&.

Mayyas, A. T. et al., 2019. *Manufacturing Cost Analysis for Proton Exchange Membrane Water Electrolyzers*, United States: National Renewable Energy Laboratory (NREL).

Peterson, D., Vickers, J. & DeSantis, D., 2020. *Hydrogen Production Cost From PEM Electrolysis*, Washington D.C.: DOE Hydrogen.

Shell, 2021. Shell - Sky Scenario. [Online] Available at: <u>https://www.shell.com/energy-and-innovation/the-energy-future/scenarios/shell-scenario-sky.html</u>

World Energy Council, 2019. World Energy Scenarios, London: World Energy Council.

# ACKNOWLEDGEMENTS

### **PROJECT MANAGEMENT**

Dr. Angela Wilkinson (Secretary General & CEO), Neil Hughes (International Executive Director, EPRI), Jeroen vanHoof (Global Power & Utilities Leader, Partner, PwC Netherlands), Martin Young (Senior Director, Insights), Cliodhna O'Flaherty-Mouscadet (Senior Manager, Partners), Gina Domanig (Innovation Executive Co-chair), Richard Lancaster (Innovation Executive Co-chair), Sam Muraki (Vice Chair of Asia Pacific and South Asia), Jeffery Preece (Senior Program Manager, EPRI), Adj. Prof. Dr. Juergen Peterseim (Global H2 industry lead, PwC), Dr. Olesya Hatop (Global Clients & Markets Industry Executive, PwC), Anil Khurana (Global Industrial Manufacturing and Automobile Leader, PwC), Richard Abadie (Global Capital Projects & Infrastructure Leader, PwC), Yvonne Welsh (Senior Manager, PwC)

### **PROJECT TEAM**

Lucie Togni, Rami Fakhoury, Aaliya Deen, Joseph Stekli, Florian Schäfer, Nils Babenhauserheide, Moritz Zahn, Carlo Steinbach

### WORLD ENERGY COUNCIL STUDIES COMMITTEE

Leonhard Birnbaum (Chair, Germany) - Martin Young (Secretary, World Energy Council) - Alejandro Perroni (Uruguay)-Andrea Heins (Argentina) - Andrea Maria Quaggia (Italy) - Andrey Logatkin (Russian Federation) - Atul Sobti (India) -Barış Sanlı (Turkey) - Berardo Guzzi (Italy) - Burkhard Von Kienitz (Germany) - Claudio Huepe Minoletti (Chile) - Edouard Sauvage (France) - François Dassa (France) - Hans-Wilhelm Schiffer (Germany) - Herwig Klima (Austria) - Jean-Baptiste Galland (France) - Jeanne Chi Yun Ng (Hong Kong) - Joseph Al Assad (Lebanon) - Juan Benavides (Colombia) - Kambiz Rezapour (Iran, Islamic Republic of) - Katerin Osorio Vera (Colombia) - Klaus Hammes (Sweden) - Lawrence Ezemonye (Nigeria) - Mamadou Diarra (Niger) - Mehdi Sadeghi (Iran, Islamic Republic of) - Miguel Perez de Arce (Chile) - Muna Ahmad Almoodi (United Arab Emirates) - Nalin Shinghal (India) - Rebecca Yuen (Hong Kong) - Stefan Gheorghe (Romania) - Tina Schirr (New Zealand) - Tom Kober (Switzerland) - William D'haeseleer (Belgium) - Yanbing Kang (China) - Yongping Zhai (China) - Yuji Matsuo (Japan)

### WORLD ENERGY COUNCIL WORKING GROUP MEMBERS

Abdulkareem Almutairi (Saudi Arabia) - Alan Sakar (Mexico) - Aman Verma (Canada) - Ana Angel (Colombia) - Ana Sousa (Portugal) - Andrew Clennett (New Zealand) - Andrey Logatkin (Russian Federation) - Angel Landa Ugarte (Spain) - Angela Ogier (New Zealand) - Ardit Cami (Belgium) - Ashutosh Shastri (United Kingdom) - Baldur Pétursson (Iceland) - Bartlomiej Kolodziejczyk (Australia) - Bassem Mneymne (Qatar) - Brock King (Canada) - Burkhard Von Kienitz (Germany) - Carlos Navas Pérez (Spain) - Charles Chibambo (Malawi) - Christian Diendorfer (Austria) - Christoph Schäfers (Germany) - Daða Þorstein Sveinbiörnsson (Iceland) - Daniel Gnoth (New Zealand) - Daniel Kroos (Austria) - David Eduardo Pena (Colombia) - Diego Oroño (Uruguay) - DMR Panda (India) - Egor Kvyatkovsky (Russian Federation) - Elena Pashina (Russian Federation) - Esam Al Murawwi (United Arab Emirates) - Francisco Imperatore (Argentina) - Gabriel Guggisberg (Chile) - Gassem Fallatah (Saudi Arabia) - Gintaras Adzgauskas (Lithuania) - Hans-Wilhelm Schiffer (Germany) - Hiroyuki Takeuchi (Japan) - James Tyrrell (Australia) - Jean-Eudes Moncomble (France) - Jón B. Skúlason (Iceland) - Jose Caceres Blundi (Switzerland) - Juan Celis (Colombia) - Ken Gafner (South Africa) - Leo Jansons (Latvia) - Lucia Fuselli (Luxembourg) - Luis-Martín Krämer (Germany) - Maria José González (Uruguay) - Mariya Trifonova (Bulgaria) - Martín Scarone (Uruguay) - Massimiliano Cervo (Argentina) - Mohamed El Gohary (Egypt, Arab Rep.) - Nabil Bouraoui (Tunisia) - Nabil Jedaira (Morocco) - Nii Ahele Nunoo (United States of America) - Nikola Tomasovic (Serbia) - Nishant Kumar Sharma (India) - Nujood Almulla (Saudi Arabia) - Ola Abdelmotaleb (Egypt) - Olawale Adenuga (Nigeria) - Olga Frolova (Russian Federation) - Oskar Sigvaldason (Canada) -Pedro Ernesto Ferreira (Portugal) - Rainer Block (Germany) - Rajneesh Agarwal (India) - Renata Viggiano (Italy) - Roberto Bencini (Italy) - Russell Pendlebury (Australia) - Sebastian Veit (Germany) - Shane Gowan (New Zealand) - Takahiro Nagata (Japan) - Theodor Zillner (Austria) - Tina Schirr (New Zealand) - Tom Meares (Australia) - Victor Andres Martinez (Panama) - Victorio Oxilia (Paraguay) - Vikas Meena (India) - Vytautas Keršiulis (Lithuania) - William D'haeseleer (Belgium) - Wilson Sierra (Uruguay) - Yena Chae (Korea, Rep. of) - Zlata Sergeeva (Russian Federation)

We would also like to thank Pam Hurley, Ana Angel, Takahiro Nagata, Maira Kusch and Nicole Kaim for their precious help.

\*Figures and table developed by PwC as part of a collaboration between the World Energy Council, PwC, and EPRI.

### **TRUSTEES**

JEAN-MARIE DAUGER Chair

KLAUS-DIETER BARBKNECHT Vice-Chair – Finance

MIKE HOWARD Vice Chair – Innovation

LEONHARD BIRNBAUM Chair – Studies Committee

ELHAM MAHMOUD IBRAHIM Vice Chair – Africa

OLEG BUDARGIN Vice Chair – Congress, 2022 SHIGERU MURAKI Vice Chair – Asia Pacific/South Asia

CLAUDIA CRONENBOLD Vice Chair – Latin America/Caribbean

IBRAHIM AL-MUHANNA Vice Chair – Gulf States/Middle East

ALEXANDRE PERRA Vice Chair – Europe

JOSÉ ANTONIO VARGAS LLERAS Chair – Programme Committee

OMAR ZAAFRANI Chair – Communications & Strategy Committee

ANGELA WILKINSON Secretary General & CEO

### WORLD ENERGY COUNCIL PATRONS

California ISO	PwC
EDF	Rosseti
ENGIE	Rosatom
Gazprom	Tokyo Electric Power Co
Oliver Wyman	

### WORLD ENERGY COUNCIL MEMBER COMMITTEES

Algeria Argentina Armenia Austria Bahrain Belgium Bolivia Bosnia & Herzegovina Botswana Bulgaria Cameroon Chile China Colombia Congo (Dem. Rep.) Côte d'Ivoire Croatia Cyprus Dominican Republic Ecuador Egypt (Arab Rep.) Estonia eSwatini (Swaziland) Ethiopia Finland France Germany Greece Hong Kong, China SAR Hungary Iceland India Indonesia Iran (Islamic Rep.) Ireland Italy Japan Jordan Kazakhstan Kenya Korea (Rep.) Kuwait\* Latvia Lebanon Lithuania Malta Mexico Monaco Mongolia Morocco Namibia Nepal Netherlands New Zealand Niger Nigeria Norway Pakistan

Panama Paraguay Poland Portugal Romania **Russian Federation** Saudi Arabia Senegal Serbia Singapore Slovenia Spain Sri Lanka Sweden Switzerland Syria (Arab Rep.) Thailand Trinidad & Tobago Tunisia Turkey United Arab Emirates United States of America Uruguay Vietnam\*

\*awaiting membership approval

62–64 Cornhill London EC3V 3NH United Kingdom T (+44) 20 7734 5996 F (+44) 20 7734 5926 E info@worldenergy.org

### www.worldenergy.org | @WECouncil